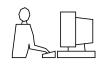
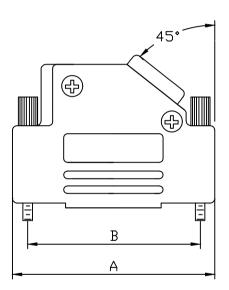
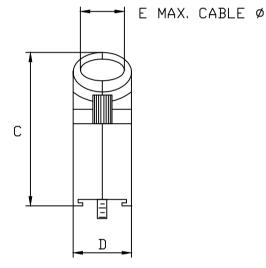
THIS IS A C.A.D. GENERATED DRAWING D□ N□T MAKE MANUAL REVISIONS T□ MASTER.



BACKSHELL KIT INCLUDES: (2)BACKSHELL HALVES (2)4-40 THUMBSCREWS (2)HOUSING SCREWS (1)SET OF COMPRESSION INSERTS-(9 POSITION~37 POSITION)

- DIAMETERS:4mm(.157"),5mm(.197"),7mm(.276"),9mm(.351") (1)SET OF COMPRESSION INSERTS-(50 POSITION)
- DIAMETERS:11mm(.433"),12.5mm(.492"),14mm(.551"),15mm(.591")
- NOTE: 9 POSITION HAS ONLY 1 THUMBSCREW (OPPOSITE CABLE ENTRY) 50 POSITION HAS 1 METAL CLAMP AND 2 CLAMP SCREWS





* UNLESS OTHERWISE SPECIFIED TOLERANCES ON DECIMAL IS:

DIMENSIONS(mm/in)					
SIZE	A ±1.0 (±.04)	B ±0.25 (±.01)	C ±1.8 (±.07)	D ±0.5 (±.02)	E
9	31.0	24.99	36.3	14.5	13.0
	1.22	0.984	1.43	0.57	0.51
15	39.5	33.32	40.3	14.5	13.0
15	1.56	1.312	1.59	0.57	0.51
25	53.2	47.04	40.3	14.5	13.0
20	2.09	1.852	1.59	0.57	0.51
77	69.7	63.50	40.3	14.5	13.0
37	2.74	2.500	1.59	0.57	0.51
50	67.4	61.11	44.9	17.4	17.0
50	2.65	2.406	1.77	0.69	0.67

ORDERING INFORMATON:

SIZE	P/N – KITTED	PRODUCT CODE			
9-WAY	6560-0106-11	MHD45ZK-09-K			
		MHD45ZK-15-K			
		MHD45ZK-25-K			
37-WAY	6560-0106-14	MHD45ZK-37-K			
50-WAY	6560-0106-15	MHD45ZK-50-K			
SIZE	P/N – BULK	PRODUCT CODE			

	I / N BOEN	
9-WAY	6561-0106-11	MHD45ZK-09
15-WAY	6561-0106-12	MHD45ZK-15
25-WAY	6561-0106-13	MHD45ZK-25
37-WAY	6561-0106-14	MHD45ZK-37
50-WAY	6561-0106-15	MHD45ZK-50

THESE DRAWINGS AND SPECIFICATIONS ARE THE PROPERTY OF MH CONNECTORS AND SHALL NOT BE REPRODUCED, COPIED OR USED AS THE BASIS FOR THE MANUFACTURE OR SALE OF APPARATUS WITHOUT WRITTEN PERMISSION.

MH CONNECTORS,

DIVISION OF EDAC

DRAWN Johnny		DATE 11-2	4–15
APPROVED VICTOR		DATE 11-2	4–15
SCALE 1 : 1	SHEET 1 OF	-	REV: 8.0
DRAWING No			

MHD45ZK SERIES

MATERIAL: DIE CAST ZINC ALLOY NICKEL PLATED 4-40 THUMBSCREWS:STEEL-Zn PLATED HOOD SCREWS:STEEL-Zn PLATED CLAMP:STEEL-NICKEL PLATED CLAMP SCREWS:STEEL-Zn PLATED COMPRESSION INSERTS: ABS UL RECOGNIZED OPERATING TEMP:-40°C TO+120°C



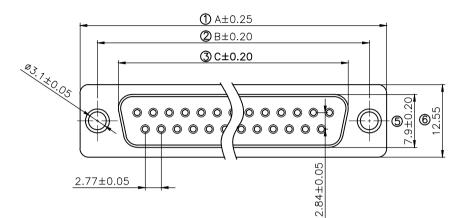
THIS SERIES FULLY CONFORMS TO THE EUROPEAN UNION DIRECTIVES 2002/95/EC AND 2002/96/EC FOR RoHS COMPLIANCY.

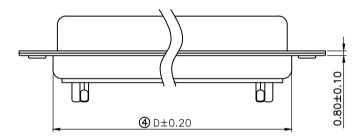


THIS IS A C.A.D. GENERATED DRAWING DO NOT MAKE MANUAL REVISIONS TO MASTER.



 $.XX \pm 0.15$





ΡN PIN А В С D 30.88 16.17 MHDB9SS 09 24.88 18.94 MHDB15SS 33.30 24.66 15 39.20 27.50 38.38 41.20 MHDB25SS 25 53.02 47.04 63.50 55.20 57.40 37 69.40 MHDB37SS

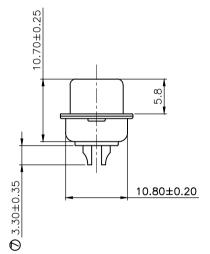
Remark:

1.SPECIFICATION: Rated voltage:250V Rates current:5AMP Contact resistance:20MQ MAX Insulation resistance:1000MΩ MIN.at 500V DC Withstand voltage:500V Per mintute Temperature range:-55 -105 °C 2.MATERIAL: Plastic:PBT+30% G.F (UL94V-0) BLACK Terminal:brass ,tin-gold plated

Spcc shell:Spcc front shell is ni plated back shell is tin plated

DRAWN

DATE



THESE DRAWINGS AND SPECIFICATIONS ARE THE



THIS SERIES FULLY CONFORMS TO THE EUROPEAN UNION DIRECTIVES 2002/95/EC AND 2002/96/EC FOR RoHS COMPLIANCY.



PROPERTY OF MH CONNECTORS LTD. AND SHALL NOT BE REPRODUCED, COPIED OR USED AS THE BASIS FOR	Johnny			07-1	6-12
THE MANUFACTURE OR SALE OF APPARATUS WITHOUT	APPROVED			DATE	
WRITTEN PERMISSION.	DAMIEN			01-15-14	
	SCALE	SHEET		OF	REV:
MH CONNECTORS LTD.	1:1	1 [JF	1	2.0
	DRAWING No				
	MHDB SS				