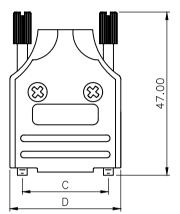
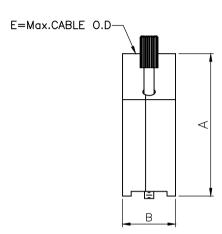
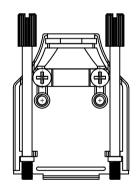
THIS IS A C.A.D. GENERATED DRAWING DO NOT MAKE MANUAL REVISIONS TO MASTER.

BACKSHELL KIT INCLUDES:

- (2)BACKSHELL HALVES
- (1)GROMMET
- (2)JACKSCREWS
- (2)SHELLSCREWS
- (2)CLAMPSCREWS
- (1)METAL CLAMP
- (1)METAL CLAMP FLAT

















BACKSHELL MATERIAL: PLATING: GROMMET:

COLOR SCREW:

CLAMP:

OPERATING TEMP:

DIE CAST ZINC ALLOY NICKEL PLATED THERMOPLASTIC ABS NATURAL NICKEL PLATED STEEL, ZINC PLATED STEEL, SHEET, NICKEL PLATED -40°C TO +120°C

THIS SERIES FULLY CONFORMS TO THE EUROPEAN UNION DIRECTIVES 2002/95/EC AND 2002/96/EC FOR RoHS COMPLIANCY.



* UNLESS OTHERWISE SPECIFIED TOLERANCES ON DECIMAL IS: ANGLE \pm 1° UNIT: MM .XX \pm 0.50

DIMENSIONS(mm/in)					
SIZE	A ±.30 ±.012	B ±.50 ±.020	C ±.25 ±.010	D ±1.3 D ±.051	E
9	41.3	15.4	24.99	32.2	13.0
9	1.626	0.606	0.984	1.268	0.512
15	43.3	15.4	33.32	40.6	13.0
	1.705	0.606	1.312	1.598	0.512
25	49.5	15.4	47.04	54.5	13.0
	1.949	0.606	1.852	2.146	0.512
37	54.3	15.4	63.50	70.7	13.0
J/	2.138	0.606	2.500	2.783	0.512

ORDERING INFORMATION:

SIZE	P/N - KITTED	PRODUCT CODE
9-WAY	6560-0136-01	MHDM-9-K
15-WAY	6560-0136-02	MHDM-15-K
25-WAY	6560-0136-03	MHDM-25-K
37-WAY	6560-0136-04	MHDM-37-K

THESE DRAWINGS AND SPECIFICATIONS ARE THE
PROPERTY OF MH CONNECTORS AND SHALL NOT BE
REPRODUCED, COPIED OR USED AS THE BASIS FOR
THE MANUFACTURE OR SALE OF APPARATUS WITHOUT
WRITTEN PERMISSION.

DRAWN	DATE
Johnny	11-24-15
APPROVED	DATE
Victor Lin	11-24-15

MH CONNECTORS, DIVISION OF EDAC

SCALE	SHEET	OF	REV:
1:1	1 OF	- 1	4.0
DD AVAULUS AV			

DRAWING No MHDM-XX-K

THIS IS A C.A.D. GENERATED DRAWING DO NOT MAKE MANUAL REVISIONS TO MASTER.



* UNLESS OTHERWISE SPECIFIED TOLERANCES ON DECIMAL IS: ANGLE $\pm\ 1^{\circ}$

.X ± 0.25 .XX ± 0.15

Remark:

1.SPECIFICATION:

Rated voltage:250V

Rates current:5AMP

Contact resistance:20MΩ MAX

Insulation resistance:1000MΩ MIN.at 500V DC

Withstand voltage:500V Per mintute

Temperature range:-55 -105 °C

2.MATERIAL:

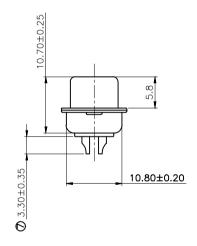
Plastic:PBT+30% G.F (UL94V-0) BLACK

Terminal:brass ,tin-gold plated

Spcc shell:Spcc front shell is nickel plated back shell is nickel plated

DRAWN

Iven Ou



-	① A±0.25 ② B±0.20	1
Ø3.7.	③ C±0.20	
2.7	7±0.05	7.9±0.20 12.55

⊕ D±0.20	0.80±0.10

PN	PIN	Α	В	C	D
MHDB9SS	09	30.88	24.88	16.17	18.94
MHDB15SS	15	39.20	33.30	24.66	27.50
MHDB25SS	25	53.02	47.04	38.38	41.20
MHDB37SS	37	69.40	63.50	55.20	57.40

F HS COMPLIANT

THIS SERIES FULLY CONFORMS TO THE EUROPEAN UNION DIRECTIVES 2002/95/EC AND 2002/96/EC FOR RoHS COMPLIANCY.



THESE DRAWINGS AND SPECIFICATIONS ARE THE PROPERTY OF MH CONNECTORS AND SHALL NOT BE REPRODUCED, COPIED OR USED AS THE BASIS FOR THE MANUFACTURE OR SALE OF APPARATUS WITHOUT WRITTEN PERMISSION.

MH CONNECTORS, DIVISION OF EDAC

APPROVED		DATE	
SCALE	SHEET	OF	REV:
1 : 1	l 1 OF	- 1	3.0
	' ''	'	
DRAWING No			
MHDB S	SS		

DATE

08-31-22