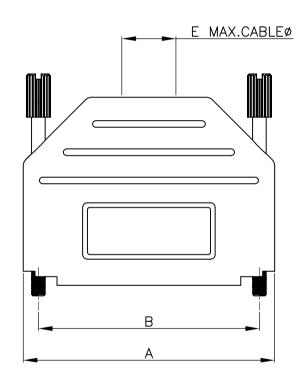
THIS IS A C.A.D. GENERATED DRAWING DO NOT MAKE MANUAL REVISIONS TO MASTER.

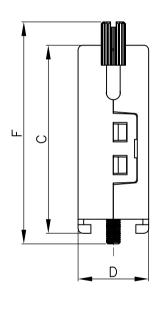


BACKSHELL KIT INCLUDES:

- (1)BACKSHELL
- (2)4-40 THUMBSCREWS
- (1)PLASTIC STRAIN RELIEF
- (1)METAL STRAIN RELIEF CLAMP
- (2)STRAIN RELIEF SCREWS

TÓRQUE VALUE ON PLASTIC FOR STRAIN RELIEF SCREWS=4 INCH POUNDS MAX





DIMENSIONS(mm/in)						
SIZE	A ±:8 ±:032	B ±.3 ±.012	C ±.5 ±.02	D ±.5 ±.02	E	F ±.5 ±.02
25	53.50	47.04	40.00	15.00	11.50	47.20
	2.106	1.852	1.575	0.591	0.453	1.858

ORDERING INFORMATION: (YY=COLOR)

SIZE	P/N-KITTED:	P/N-BULK:
25-WAY	MHDPPK25-YY-K	MHDPPK25-YY

COLOR CODE CHART:

BLACK = BK

LIGHT GREY = LG

DEC GREY = DE

RED = R

BLUE = B

YELLOW = Y

GREEN = G

WHITE = W

MATERIAL: POLYAMIDE PA66-UL RECOGNIZED MATERIAL

SEE COLOR CODE CHART.

THUMBSCREWS: STEEL, BLACK OXIDE (FOR BLACK HOODS)

STEEL, Zn PLATED (FOR COLORED HOODS)

OPERATING TEMP: -55°C TO+110°C .



THIS SERIES FULLY CONFORMS TO THE EUROPEAN UNION DIRECTIVES 2002/95/EC AND 2002/96/EC FOR RoHS COMPLIANCY.



THESE DRAWINGS AND SPECIFICATIONS ARE THE PROPERTY OF MH CONNECTORS AND SHALL NOT BE REPRODUCED, COPIED OR USED AS THE BASIS FOR THE MANUFACTURE OR SALE OF APPARATUS WITHOUT WRITTEN PERMISSION.

MH CONNECTORS, DIVISION OF EDAC

	DRAWN	DATE
	HALEY	06-24-15
т	APPROVED	DATE
	DAMIEN	06-30-15

 DAMIEN
 06-30-15

 SCALE
 SHEET
 OF
 REV:

 NTS
 1 DF
 1
 2.0

DRAWING No

RAWING NO MHDPPK25-SLIM SERIES THIS IS A C.A.D. GENERATED DRAWING DO NOT MAKE MANUAL REVISIONS TO MASTER.



* UNLESS OTHERWISE SPECIFIED TOLERANCES ON DECIMAL IS: ANGLE $\pm\ 1^{\circ}$

.X ± 0.25 .XX ± 0.15

Remark:

1.SPECIFICATION:

Rated voltage:250V

Rates current:5AMP

Contact resistance:20MΩ MAX

Insulation resistance:1000MΩ MIN.at 500V DC

Withstand voltage:500V Per mintute

Temperature range:-55 -105 °C

2.MATERIAL:

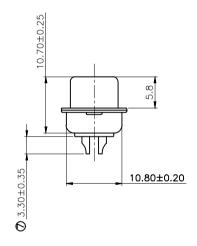
Plastic:PBT+30% G.F (UL94V-0) BLACK

Terminal:brass ,tin-gold plated

Spcc shell:Spcc front shell is nickel plated back shell is nickel plated

DRAWN

Iven Ou



-	① A±0.25 ② B±0.20	1
Ø3.7.	③ C±0.20	
2.7	7±0.05	7.9±0.20 12.55

⊕ D±0.20	0.80±0.10

PN	PIN	Α	В	C	D
MHDB9SS	09	30.88	24.88	16.17	18.94
MHDB15SS	15	39.20	33.30	24.66	27.50
MHDB25SS	25	53.02	47.04	38.38	41.20
MHDB37SS	37	69.40	63.50	55.20	57.40

F HS COMPLIANT

THIS SERIES FULLY CONFORMS TO THE EUROPEAN UNION DIRECTIVES 2002/95/EC AND 2002/96/EC FOR RoHS COMPLIANCY.



THESE DRAWINGS AND SPECIFICATIONS ARE THE PROPERTY OF MH CONNECTORS AND SHALL NOT BE REPRODUCED, COPIED OR USED AS THE BASIS FOR THE MANUFACTURE OR SALE OF APPARATUS WITHOUT WRITTEN PERMISSION.

MH CONNECTORS, DIVISION OF EDAC

APPROVED		DATE	
SCALE	SHEET	OF	REV:
1 : 1	l 1 OF	- 1	3.0
	' ''	'	
DRAWING No			
MHDB S	SS		

DATE

08-31-22