

* UNLESS OTHERWISE SPECIFIED TOLERANCES ON DECIMAL IS:

DRAWING UPDATED 3
Johnny DEC.04-2020

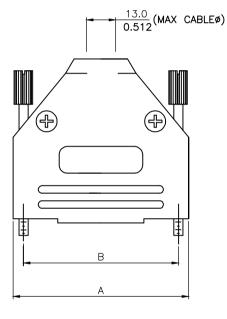
DRAWING UPDATED 4
Johnny March.15-2022

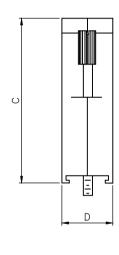
BACKSHELL KIT INCLUDES:

- (2)BACKSHELL HALVES
- (2)4-40 THUMBSCREWS
- (2)HOUSING SCREWS & (2)NUTS
- (1)SET OF COMPRESSION INSERTS-VARIOUS SIZES DIAMETERS:4mm(.157"),5mm(.197"),7mm(.276"),9mm(.351")

NOTE: 37 POSITION HAS (4) HOUSING

SCREWS & (4)NUTS





DIMENSIONS(mm/in)									
		A	ВС					D	
	ММ	(±0.50)	ММ	(±0.50)	ММ	(±0.50)	ММ	(±0.50)	
SIZE	INCH	(±0.02)	INCH	(±0.02)	INCH	(±0.02)	INCH	(±0.02)	
9	ММ	31.50	ММ	24.99	ММ	40.50	ММ	15.00	
9	INCH	1.240	INCH	0.984	INCH	1.594	INCH	0.591	
4.5	ММ	40.00	ММ	33.32	ММ	40.50	ММ	15.00	
15	INCH	1.575	INCH	1.312	INCH	1.594	INCH	(±0.50) CH (±0.02) I 15.00 CH 0.591 I 15.00 CH 0.591 I 15.00 CH 0.591 I 16.00	
25	ММ	54.00	ММ	47.04	ММ	49.50	ММ	15.00	
	INCH	2.126	INCH	1.852	INCH	1.949	INCH	0.591	
37	ММ	70.50	ММ	63.50	ММ	54.50	ММ	16.00	
37	INCH	2.776	INCH	2.500	INCH	2.146	INCH	0.630	

ORDERING INFORMATON:

SIZE	P/N – KITTED	PRODUCT CODE	
9-WAY	6560-0145-01	MHDTPK-9-K	
15-WAY	6560-0145-02	MHDTPK-15-K	
25-WAY	6560-0145-03	MHDTPK-25-K	
37-WAY	6560-0145-04	MHDTPK-37-K	

SIZE	P/N - BULK	PRODUCT CODE
9-WAY	6561-0145-01	MHDTPK-9
15-WAY	6561-0145-02	MHDTPK-15
25-WAY	6561-0145-03	MHDTPK-25
37-WAY	6561-0145-04	MHDTPK-37

DRAWN

PLASTIC: ABS UL 94-HB RATED PLATING: NICKEL PLATED

JACKSCREWS: STEEL-ZINC PLATED M3 HOODSCREWS: STEEL-ZINC PLATED

COMPRESSION INSERTS: ABS UL 94-HB RATED

M3 NUTS: STEEL-ZINC PLATED OPERATING TEMP: -55°C TO+110°C



THIS SERIES FULLY CONFORMS TO THE EUROPEAN UNION DIRECTIVES 2002/95/EC AND 2002/96/EC FOR RoHS COMPLIANCY.



THESE DRAWINGS AND SPECIFICATIONS ARE THE PROPERTY OF MH CONNECTORS AND SHALL NOT BE REPRODUCED, COPIED OR USED AS THE BASIS FOR THE MANUFACTURE OR SALE OF APPARATUS WITHOUT WRITTEN PERMISSION.

 Johnny
 03–15–22

 APPROVED Victor Lin
 DATE 03–15–22

 SCALE SHEET OF REV.

DATE

MH CONNECTORS, DIVISION OF EDAC

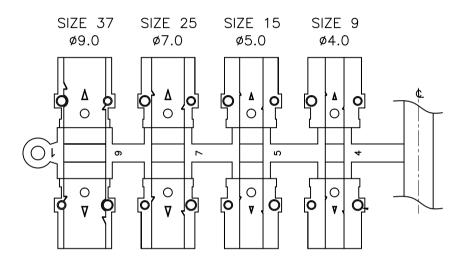
MHDTPK SERIES

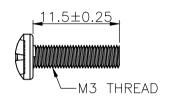


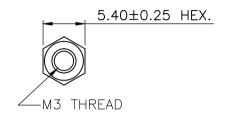
* UNLESS OTHERWISE SPECIFIED TOLERANCES ON DECIMAL IS:


DRAWING UPDATED 3
Johnny DEC.04-2020

DRAWING UPDATED 4
Johnny March.15-2022









R S COMPLIANT

THIS SERIES FULLY CONFORMS TO THE EUROPEAN UNION DIRECTIVES 2002/95/EC AND 2002/96/EC FOR RoHS COMPLIANCY.



MH CONNECTORS, DIVISION OF EDAC

THESE DRAWINGS AND SPECIFICATIONS ARE THE

PROPERTY OF MH CONNECTORS AND SHALL NOT BE

REPRODUCED, COPIED OR USED AS THE BASIS FOR

WRITTEN PERMISSION.

THE MANUFACTURE OR SALE OF APPARATUS WITHOUT

SCALE SHEET OF REV: 2 OF 2 4.0

DRAWING No
MHDTPK SERIES

THIS IS A C.A.D. GENERATED DRAWING DO NOT MAKE MANUAL REVISIONS TO MASTER.



* UNLESS OTHERWISE SPECIFIED TOLERANCES ON DECIMAL IS: ANGLE $\pm\ 1^{\circ}$

.X ± 0.25 .XX ± 0.15

Remark:

1.SPECIFICATION:

Rated voltage:250V

Rates current:5AMP

Contact resistance:20MΩ MAX

Insulation resistance:1000MΩ MIN.at 500V DC

Withstand voltage:500V Per mintute

Temperature range:-55 -105 °C

2.MATERIAL:

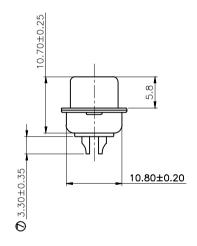
Plastic:PBT+30% G.F (UL94V-0) BLACK

Terminal:brass ,tin-gold plated

Spcc shell:Spcc front shell is nickel plated back shell is nickel plated

DRAWN

Iven Ou



-	① A±0.25 ② B±0.20	1
Ø3.7.	③ C±0.20	
2.7	7±0.05	7.9±0.20 12.55

⊕ D±0.20	0.80±0.10

PN	PIN	Α	В	C	D
MHDB9SS	09	30.88	24.88	16.17	18.94
MHDB15SS	15	39.20	33.30	24.66	27.50
MHDB25SS	25	53.02	47.04	38.38	41.20
MHDB37SS	37	69.40	63.50	55.20	57.40

F HS COMPLIANT

THIS SERIES FULLY CONFORMS TO THE EUROPEAN UNION DIRECTIVES 2002/95/EC AND 2002/96/EC FOR RoHS COMPLIANCY.



THESE DRAWINGS AND SPECIFICATIONS ARE THE PROPERTY OF MH CONNECTORS AND SHALL NOT BE REPRODUCED, COPIED OR USED AS THE BASIS FOR THE MANUFACTURE OR SALE OF APPARATUS WITHOUT WRITTEN PERMISSION.

MH CONNECTORS, DIVISION OF EDAC

APPROVED		DATE	
SCALE	SHEET	OF	REV:
1 : 1	l 1 OF	- 1	3.0
	' ''	'	
DRAWING No			
MHDB S	SS		

DATE

08-31-22