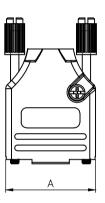
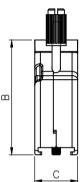


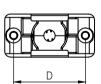
DO NOT MAKE MANUAL REVISIONS TO MASTER.

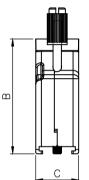
# BACKSHELL KIT INCLUDES:

- (2)BACKSHELL HALVES
- (2)4-40 THUMBSCREWS
- (2)HOUSING SCREWS
- (1)SET OF COMPRESSION INSERTS-VARIOUS SIZES FOR 9-37 DIAMETERS 4mm(.157"), 5mm(.167"), 7mm(.276"), 9mm(.354")
- (1)SET OF COMPRESSION INSERTS-VARIOUS SIZES FOR 50 DIAMETERS 11mm(.433"), 12.5mm(.492"), 14mm(.551"), 15mm(.591")













PLATING: JACKSCREWS: STEEL: ZN PLATED WITH PLASTIC KNOB

STEEL:ZN PLATED M3 HOODSCREWS: COMPRESSION INSERT: ABS,UL RECOGNIZED OPERATING TEMP: -40°C TO+120°C



THIS SERIES FULLY CONFORMS TO THE **EUROPEAN UNION DIRECTIVES 2002/95/EC** AND 2002/96/EC FOR RoHS COMPLIANCY.



#### \* UNLESS OTHERWISE SPECIFIED TOLERANCES ON DECIMAL IS: ANGLE ± 1° $.XX \pm 0.35$ UNIT: MM

DIMENSIONS(mm/in)					
SIZE A ±500 B ±500 C ±500 D					
9	31.20	39.90	15.00	24.99	
	1.228	1.571	0.591	0.984	
15	39.50	41.50	15.00	33.32	
15	1.555	1.634	0.591	1.312	
25	53.40	48.60	15.00	47.04	
20	2.102	1.913	0.591	1.852	
37	69.70	53.60	15.00	63.50	
37	2.744	2.110	0.591	2.500	
50	67.50	54.00	18.70	61.00	
30	2.657	2.126	0.736	2.402	

## ORDERING INFORMATON:

SIZE	P/N - KITTED	PRODUCT CODE
9-WAY	6560-3105-01	MHDTZK-09-RA-PC-K
15-WAY	6560-3105-02	MHDTZK-15-RA-PC-K
25-WAY	6560-3105-03	MHDTZK-25-RA-PC-K
37-WAY	6560-3105-04	MHDTZK-37-RA-PC-K
50-WAY	6560-3105-05	MHDTZK-50-RA-PC-K

SIZE	P/N - BULK	PRODUCT CODE	
9-WAY	6561-3105-01	MHDTZK-09-RA-PC	
15-WAY	6561-3105-02	MHDTZK-15-RA-PC	
25-WAY	6561-3105-03	MHDTZK-25-RA-PC	
37-WAY	6561-3105-04	MHDTZK-37-RA-PC	
50-WAY	6561-3105-05	MHDTZK-50-RA-PC	

THESE DRAWINGS AND SPECIFICATIONS ARE THE
PROPERTY OF MH CONNECTORS AND SHALL NOT BE
REPRODUCED, COPIED OR USED AS THE BASIS FOR
THE MANUFACTURE OR SALE OF APPARATUS WITHOUT
WRITTEN PERMISSION.

١	DRAWN	DATE
	Johnny	11-24-15
	APPROVED	DATE
	Victor Lin	11-24-15



MH CONNECTORS, **DIVISION OF EDAC** 

SCALE	SHEET	OF	REV:
1:1	1 OF	- 1	7.0
DRAWING No			

MHDTZK-RA-PC

THIS IS A C.A.D. GENERATED DRAWING DO NOT MAKE MANUAL REVISIONS TO MASTER.



# \* UNLESS OTHERWISE SPECIFIED TOLERANCES ON DECIMAL IS: ANGLE $\pm\ 1^{\circ}$

.X ± 0.25 .XX ± 0.15

### Remark:

### 1.SPECIFICATION:

Rated voltage:250V

Rates current:5AMP

Contact resistance:20MΩ MAX

Insulation resistance:1000MΩ MIN.at 500V DC

Withstand voltage:500V Per mintute

Temperature range:-55 -105 °C

### 2.MATERIAL:

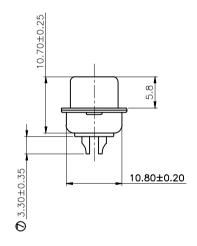
Plastic:PBT+30% G.F (UL94V-0) BLACK

Terminal:brass ,tin-gold plated

Spcc shell:Spcc front shell is nickel plated back shell is nickel plated

DRAWN

Iven Ou



-	① A±0.25 ② B±0.20	1
Ø3.7.	③ C±0.20	
2.7	7±0.05	7.9±0.20 12.55

<b>⊕</b> D±0.20	0.80±0.10

PN	PIN	Α	В	C	D
MHDB9SS	09	30.88	24.88	16.17	18.94
MHDB15SS	15	39.20	33.30	24.66	27.50
MHDB25SS	25	53.02	47.04	38.38	41.20
MHDB37SS	37	69.40	63.50	55.20	57.40

F HS COMPLIANT

THIS SERIES FULLY CONFORMS TO THE EUROPEAN UNION DIRECTIVES 2002/95/EC AND 2002/96/EC FOR RoHS COMPLIANCY.



THESE DRAWINGS AND SPECIFICATIONS ARE THE PROPERTY OF MH CONNECTORS AND SHALL NOT BE REPRODUCED, COPIED OR USED AS THE BASIS FOR THE MANUFACTURE OR SALE OF APPARATUS WITHOUT WRITTEN PERMISSION.

MH CONNECTORS, DIVISION OF EDAC

APPROVED		DATE	
SCALE	SHEET	OF	REV:
1 : 1	l 1 OF	- 1	3.0
	' ''	'	
DRAWING No			
MHDB S	SS		

DATE

08-31-22