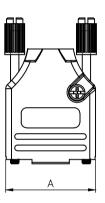
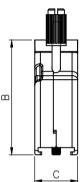


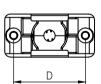
DO NOT MAKE MANUAL REVISIONS TO MASTER.

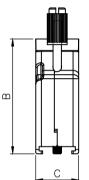
## BACKSHELL KIT INCLUDES:

- (2)BACKSHELL HALVES
- (2)4-40 THUMBSCREWS
- (2)HOUSING SCREWS
- (1)SET OF COMPRESSION INSERTS-VARIOUS SIZES FOR 9-37 DIAMETERS 4mm(.157"), 5mm(.167"), 7mm(.276"), 9mm(.354")
- (1)SET OF COMPRESSION INSERTS-VARIOUS SIZES FOR 50 DIAMETERS 11mm(.433"), 12.5mm(.492"), 14mm(.551"), 15mm(.591")













PLATING: JACKSCREWS: STEEL: ZN PLATED WITH PLASTIC KNOB

STEEL:ZN PLATED M3 HOODSCREWS: COMPRESSION INSERT: ABS,UL RECOGNIZED OPERATING TEMP: -40°C TO+120°C



THIS SERIES FULLY CONFORMS TO THE **EUROPEAN UNION DIRECTIVES 2002/95/EC** AND 2002/96/EC FOR RoHS COMPLIANCY.



## \* UNLESS OTHERWISE SPECIFIED TOLERANCES ON DECIMAL IS: ANGLE ± 1° $.XX \pm 0.35$ UNIT: MM

DIMENSIONS(mm/in)						
SIZE	A ±.50 ±0.02	B ±.50 ±0.02	C ±.50 ±0.02	D ±.25 ±0.01		
9	31.20	39.90	15.00	24.99		
	1.228	1.571	0.591	0.984		
15	39.50	41.50	15.00	33.32		
15	1.555	1.634	0.591	1.312		
25	53.40	48.60	15.00	47.04		
20	2.102	1.913	0.591	1.852		
37	69.70	53.60	15.00	63.50		
37	2.744	2.110	0.591	2.500		
50	67.50	54.00	18.70	61.00		
30	2.657	2.126	0.736	2.402		

## ORDERING INFORMATON:

SIZE	P/N - KITTED	PRODUCT CODE		
9-WAY	6560-3105-01	MHDTZK-09-RA-PC-K		
15-WAY	6560-3105-02	MHDTZK-15-RA-PC-K		
25-WAY	6560-3105-03	MHDTZK-25-RA-PC-K		
37-WAY	6560-3105-04	MHDTZK-37-RA-PC-K		
50-WAY	6560-3105-05	MHDTZK-50-RA-PC-K		

SIZE	P/N - BULK	PRODUCT CODE	
9-WAY	6561-3105-01	MHDTZK-09-RA-PC	
15-WAY	6561-3105-02	MHDTZK-15-RA-PC	
25-WAY	6561-3105-03	MHDTZK-25-RA-PC	
37-WAY	6561-3105-04	MHDTZK-37-RA-PC	
50-WAY	6561-3105-05	MHDTZK-50-RA-PC	

THESE DRAWINGS AND SPECIFICATIONS ARE THE
PROPERTY OF MH CONNECTORS AND SHALL NOT BE
REPRODUCED, COPIED OR USED AS THE BASIS FOR
THE MANUFACTURE OR SALE OF APPARATUS WITHOUT
WRITTEN PERMISSION.

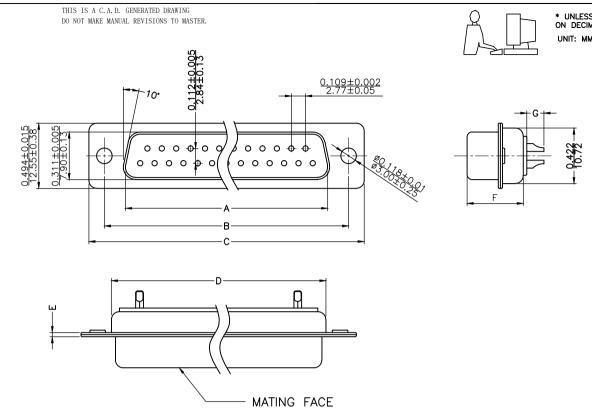
ı	DRAWN	DATE
	Johnny	11-24-15
	APPROVED	DATE
	Victor Lin	11-24-15



MH CONNECTORS, **DIVISION OF EDAC** 

SCALE	SHEET	OF	REV:
1:1	1 OF	- 1	7.0
DRAWING No			

MHDTZK-RA-PC



ITEM NO	A ±0.25	B ±0.13	C ±0.38	D ±0.25	E ±0.10	F ±0.13	G ±0.25
MHDM9SS	16.33(0.643)	24.99(0.984)	30.81(1.213)	19.28(0.759)	0.80(0.0315)	10.9(0.429)	3.80(0.150)
MHDM15SS	24.66(0.971)	33.32(1.312)	39.14(1.541)	27.51(1.083)	0.80(0.0315)	10.9(0.429)	3.80(0.150)
MHDM25SS	38.38(1.511)	47.04(1.852)	53.04(2.088)	41.30(1.625)	0.80(0.0315)	10.9(0.429)	3.80(0.150)
MHDM37SS	54.84(2.159)	63.50(2.500)	69.32(2.729)	57.71(2.272)	0.80(0.0315)	10.9(0.429)	3.80(0.150)
MHDM50SS	52.34(2.060)	61.11(2.406)	66.92(2.634)	55.30(2.177)	0.80(0.0315)	10.9(0.429)	3.80(0.150)

\* UNLESS OTHERWISE SPECIFIED TOLERANCES ON DECIMAL IS: .XX  $\pm$  0.25

Material & Finish

Shell:

Steel

Nickel plated

Pin Contact:

Brass

Gold plated over nickel

Insulator:

PBT glass-fiber reinforced UL 94-V0

Number of contact: 9,15,25,37,50

Current rating: 5 amp

Contact Resistance: 30mΩ MAX

Dielectric strength: 1000V for one minute

Insulator resistance:  $5000M\Omega$  Min at 500V DC

Temperature:-55°C ~105°C

THESE DRAWINGS AND SPECIFICATIONS ARE THE PROPERTY OF MH CONNECTORS AND SHALL NOT BE REPRODUCED, COPIED OR USED AS THE BASIS FOR THE MANUFACTURE OR SALE OF APPARATUS WITHOUT WRITTEN PERMISSION.

RAWN		DATE	
Iven Ou		09-0	01-22
APPROVED		DATE	
CALE	CHEET	OF	DEV/:

COMPLIANT

THIS SERIES FULLY CONFORMS TO THE EUROPEAN UNION DIRECTIVES 2002/95/EC AND 2002/96/EC FOR RoHS COMPLIANCY.



MH CONNECTORS, **DIVISION OF EDAC** 

REV: 1 OF 1 5.0 1:1 DRAWING No

MHDM SS