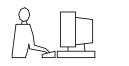
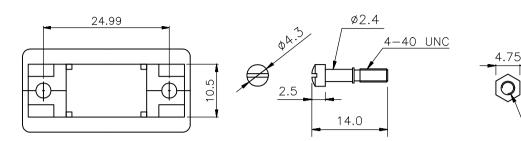
33.3

19.8

16.0





* UNLESS OTHERWISE SPECIFIED TOLERANCES ON DECIMAL IS: ANGLE \pm 5' UNIT: MM X. \pm 0.5 .XX \pm 0.2

SPECIFICATION:

- 1. INSULATOR: ABS UL94HB.
- 2. SCREW: STEEL.
- 3. FINISHED: CHROMATE PLATED.
- 4. PARTS OPTION:

M/M= 4PCS SHORT SCREW ONLY. M/F= 4PCS SHORT SCREW+2PCS HEX-NUT. F/F= 4PCS SHORT SCREW+4PCS HEX-NUT.

PARTS OPTION	WIRE DESCRIBE
M/M	Black, brown, red, orange, yellow, green, blue, grey, white. Each 1 pcs yellow 1 M to 2 M : 1 pcs.
M/F	Black, brown, red, orange, yellow, green, blue, grey, white. Each 1 pcs Yellow 1 M to 2 M :1 pcs , 1F to 2M :1 pcs .
F/F	Black, brown, red, orange, yellow, green, blue, grey, white. Each 1 pcs yellow 1 F to 2 F : 1 pcs.

ORDERING INFORMATION:

59

4-40 UNC

UNSHIELDED VERSION

SIZE	P/N – KITTED	PRODUCT CODE
9-WAY	2111-0101-01	MHGA0909-MM-LG-K-RC
9-WAY	2111-0101-11	MHGA0909-MF-LG-K-RC
9-WAY	2111-0101-21	MHGA0909-FF-LG-K-RC

ORDERING INFORMATION:

SHIELDED VERSION

SIZE	P/N – KITTED	PRODUCT CODE
9-WAY	2111-0105-01	MHGA0909-MM-M-K-RC
9-WAY	2111-0105-11	MHGA0909-MF-M-K-RC
9-WAY	2111-0105-21	MHGA0909-FF-M-K-RC

 THESE DRAWINGS AND SPECIFICATIONS ARE THE
 DRAWN

 PROPERTY OF MH CONNECTORS LTD. AND SHALL NOT
 J□HN

 BE REPRODUCED, COPIED OR USED AS THE BASIS FOR
 APPRON

 THE MANUFACTURE OR SALE OF APPARATUS WITHOUT
 DAMIN

 WRITTEN PERMISSION.
 DAMIN

JOHNNY			07-17-13					
APPROVED			DATE					
	DAMIEN			01-07-14				
	SCALE	SHEET		C)F	REV:		
		1 [JF		1	3.0		
	DRAWING No							
	MHGA0909-XX-XX-K-RC							

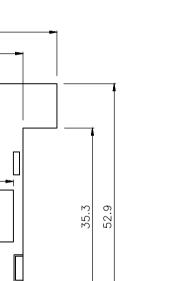
DATE

10.0

THIS SERIES FULLY CONFORMS TO THE EUROPEAN UNION DIRECTIVES 2002/95/EC AND 2002/96/EC FOR RoHS COMPLIANCY.







8.8 8

