THIS IS A C.A.D. GENERATED DRAWING
DD NDT MAKE MANUAL REVISIONS TO MASTER.



* UNLESS OTHERWISE SPECIFIED TOLERANCES ON DECIMAL IS: ANGLE ± 5°

UNIT: MM

X. ± 0.5 .X ± 0.3 .XX ± 0.2


SPECIFICATION:

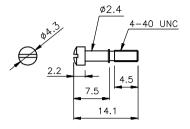
- 1. INSULATOR: ABS UL94HB.
- 2. SCREW: STEEL.
- 3. FINISHED: CHROMATE PLATED.
- 4. PARTS OPTION:

M/M= 4PCS SHORT SCREW ONLY.

M/F= 4PCS SHORT SCREW+2PCS HEX-NUT.

F/F= 4PCS SHORT SCREW+4PCS HEX-NUT.







.C	UNC	
		Γ
	PARTS OPTION	
	M/M	Black, brown, r

PARTS OPTION	WIRE DESCRIBE
M/M	Black, brown, red, orange, yellow, Each 3 pcs . green, blue, grey, white, purple, Each 2 pcs . yellow 1 M to 2 M : 1 pcs.
M/F	Black, brown, red, orange, yellow, Each 3 pcs . green, blue, grey, white, purple, Each 2 pcs . Yellow 1 M to 2 M :1 pcs , 1F to 2M :1 pcs .
F/F	Black, brown, red, orange, yellow, Each 3 pcs . green, blue, grey, white, purple, Each 2 pcs . yellow 1 F to 2 F : 1 pcs.

ORDERING INFORMATION:

UNSHIELDED VERSION

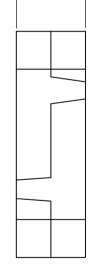
SIZE	P/N - KITTED	PRODUCT CODE
25-WAY	2111-0101-03	MHGA2525-MM-LG-K-RC
25-WAY	2111-0101-13	MHGA2525-MF-LG-K-RC
25-WAY	2111-0101-23	MHGA2525-FF-LG-K-RC

ORDERING INFORMATION:

SHIELDED VERSION

SIZE	P/N - KITTED	PRODUCT CODE
25-WAY	2111-0105-03	MHGA2525-MM-M-K-RC
25-WAY	2111-0105-13	MHGA2525-MF-M-K-RC
25-WAY	2111-0105-23	MHGA2525-FF-M-K-RC

55.3	i
42.0	
32.7	0.6
21.7	35.2
	0.6



16.5

THESE DRAWINGS AND SPECIFICATIONS ARE THE PROPERTY OF MH CONNECTORS LTD. AND SHALL NOT BE REPRODUCED, COPIED OR USED AS THE BASIS FOR THE MANUFACTURE OR SALE OF APPARATUS WITHOUT WRITTEN PERMISSION.

	 	-
DAMIEN	01-07	7-14
APPROVED	DATE	
JDHNNY	07-16	5-13
DRAWN	DATE	



THIS SERIES FULLY CONFORMS TO THE EUROPEAN UNION DIRECTIVES 2002/95/EC AND 2002/96/EC FOR RoHS COMPLIANCY.



MH CONNECTORS LTD.

SCALE SHEET OF REV:
1 DF 1 2.0

DRAWING No

MHGA2525-XX-XX-K-RC